

The potential for the biological control of *Hedychium gardnerianum*

Annual report 2012

www.cabi.org KNOWLEDGE FOR LIFE

A report of the 4th Phase Research on the Biological Control of Hedychium gardnerianum

Produced for

Landcare Research, New Zealand and The Nature Conservancy, Hawai'i





DH Djeddour, C Pratt, RH Shaw CABI Europe - UK Bakeham Lane Egham Surrey TW20 9TY UK CABI Reference: VM10089a

In collaboration with The National Bureau of Plant Genetics Resources and The Indian Council for Agricultural Research







Table of Contents

1.	Executive summary					
2.	Recommendations					
3.	Acro	Acronyms and abbreviations				
4.	Phase 4 detail					
	4.1	Background	5			
	4.2	Aims and Milestones	5			
	4.3	Administration	7			
	4.4	Outputs	. 13			
5.	Surveys					
	5.1	India	. 16			
	5.2	Hawaii	. 17			
	5.3	Plant propagation	. 17			
6.	Natural Enemies1					
	6.1	Fungal natural enemies	. 19			
	6.2	Arthropod natural enemies	. 21			
7.	Futu	Future Research				
8.	References					
9.	Appendices					



List of Tables and Figures

Cover photo:	Tetratopus sp. weevil on H. gardnerianum, India			
Table 1.	Aims and Achievements (Milestones in bold)			
Figure 1.	Corin Pratt examines Hedychium stems in India			
Figure 2.	Schematic representation of the molecular sequencing of select			
	groupings of <i>Hedychium</i> samples			
Figure 3.	Herbarium voucher from Hawaii			
Figure 4.	Hedychium species in Madeira courtesy of A. Gaunt (FERA)			
Figure 5.	Illustration of H. speciosum in Wallich's Plantae Asiaticae rariores			
Figure 6.	Hedychium spp. at the National collection, UK			
Figure 7.	Djami Djeddour presenting at the XIII ISBVW in Hawaii			
Figure 8.	Promotional flyer for the project			
Figure 9.	H. gardnerianum plants at different stages			
Figure 10.	"Viviparous" H. gardnerianum, seeds germinating on parent plant			
Figure 11.	<i>H. coccineum</i> (poss hybrid)			
Figure 12.	Clump forming Cautleya spicata plants (Zingiberaceae)			
Figure 13.	Park ranger points to <i>H. gardnerianum</i> stands in HVNP			
Figure 14.	P. roscoeae uredinia on H. gardnerianum seedling			
Figure 15.	Mature larva of <i>M. dimorphus</i>			
Figure 16.	Pupa of <i>M. dimorphus</i> in <i>H. gardnerianum</i> shoot tip			
Figure 17.	Potential exit hole			
Figure 18.	Adult <i>M. dimorphus</i> in pop-up rearing cage			
Figure 19.	Stunted H. gardnerianum plant with M. dimorphus in tip			
Figure 20.	M. dimorphus larva moving into cut tip			
Figure 21.	<i>M. dimorphus</i> pupa in cut tip			
Figure 22.	Control stem			
Figure 23.	Merochlorops aff. dimorphus ex Hedychium spp.			
Figure 24.	Neoloxotaenia gracilis ex H. gardnerianum			
Figure 25.	Camadena acutipennis ex H. gardnerianum			
Figure 26.	Camadena vespertilionis ex H. coronarium			
Figure 27.	C. acutipennis larva on H. gardnerianum			

- Figure 28. *C. acutipennis* leaf folding on *H. gardnerianum*
- Figure 29. C. vespertilionis larva on H. coronarium
- Figure 30. *C. vespertilionis* leaf folding and emerged adult on *H. coronarium*
- Figure 31. Undescribed Zygaenid moths ex *H. flavescens/H. coronarium*
- Figure 32. Gregarious feeding larvae on *H. coronarium*
- Figure 33. Larvae on *H. flavescens* (?) in field
- Figure 34. Green larva found feeding on *H. gardnerianum*-pre-pupal
- Figure 35. Parasitoid *Clinocentrus excubitor*
- Figure 36. Undescribed Dolichogenidea parasitoid ex Zygaenid lepidopteran
- Figure 37. *Tetratopus* sp. feeding on *H. flavescens* rhizomes
- Figure 38. *Tetratopus* sp.feeding on *Alpinia zerumbet*
- Figure 39. *Tetratopus* damage on *H.gardnerianum* ex NZ (left) and Hawaii (right)
- Figure 40. Baris sp. indet.
- Figure 41. Baris bispilota
- Figure 42. Sphaeroderma sp. flea beetle on H. gardnerianum

1. Executive Summary

This report details the work undertaken by CABI E-UK in 2011, in collaboration with NBPGR, on the fourth phase of the biological control programme against *Hedychium gardnerianum*, for the consortium of sponsors from New Zealand and Hawai'i. The research builds on the third phase of work carried out in 2010 in which export of some prioritised natural enemies was finally achieved and formal identifications and investigations into their potential as biocontrol agents were initiated.

- A new collaborative workplan (Phase III) between ICAR and CABI was drawn up in June and the *Hedychium* project (Component B) highlighted as an ongoing activity under the package "the study of biological control of invasive plant species and Indian natural enemies". New permits for survey and collection were obtained from the Department of Forests, Environment & Wildlife Management Sikkim (DFEWM) as well as ICAR permissions to survey and the National Biodiversity Authority notified accordingly.
- A survey was undertaken in July by Djami Djeddour and Corin Pratt from CABI E-UK. Meetings were held with DFEWM range officers and scientists in Sikkim to discuss the project and future collaboration. Courtesy meetings were also held with the Kanchenjunga conservation committee before repeat surveys in the National Park.
- Natural enemies were once again well represented on all *Hedychium* species and exports of the *Puccinia* rust on *H. gardnerianum*, of the damaging Chloropid fly, *Merochlorops dimorphus*, the *Tetratopus* weevil, leaf feeding Lepidoptera (*Camadena* spp. and Zygaenid spp. were made for host range initiation and further identifications by international experts. Whilst some preliminary tests were undertaken, a combination of non-synchronous emergence of adults (dipteran and lepidopteran), parasitism and resulted in limited numbers of individuals, so rearing attempts were unsuccessful.
- The 13th International Symposium on Biological control of Weeds held in Hawaii in September provided an excellent opportunity to promote the project through an oral presentation in the theme on "Prospects for weed biocontrol in Pacific Islands" but also during a specific *Hedychium* workshop. Key discussions were held to investigate ways in which the project could be

tailored to meet the needs of additional stakeholders and as a result of discussions proposals have been submitted by ARC-PPRI for funding from Working for Water, an important National funder. A meeting in the UK was also held to help identify potential sponsorship from the Azores.

- The UK's national *Hedychium* collection has been a useful source of plants and genetic material. Samples of a number of species were sent to Landcare's molecular team for characterisation and preliminary results indicate that the *Hedychium gardnerianum* from the invasive ranges may in fact be a hybrid which could have implications on agent selection.
- Increased funds have been secured for 2012/13 to continue the research and make progress with the host range testing. The project will be managed by Corin Pratt with support from Dick Shaw whilst Djami Djeddour is on maternity leave.
- Components of the work in the next phase will consist of:
 - Renewed collaborations in India
 - Further surveys to Sikkim and potential scientist recruitment
 - Rearing and research into the life cycles of selected agents
 - Continued prioritisation of agents through host range studies
 - Agreeing the test plant list for Hawaii and sourcing/propagating plants
 - Continued project promotion and stakeholder lobbying



The International Symposium on the Biocontrol of Weeds in Hawaii provided a unique opportunity to raise awareness of the project and identify additional stakeholders. The project's export restrictions in the early phases had meant that progress was initially slow but as collaborations in India and administrative protocols become more routine, surveys and export are becoming less of a challenge. Natural enemies continue to be well represented on all *Hedychium* species and with the commitment of adequate funds early in the year by sponsors and other stakeholders, a greater number of surveys can be accommodated as well as more concrete collaborations in Sikkim to facilitate observations and collections of different lifestages of natural enemies in the field across the season. The taxonomic ambiguity of the target *Hedychium* species in the invasive range needs further study as this could impact on agent selection and specificity requirements. Approval of the test plant list for Hawaii remains outstanding and must be addressed as a priority for host range testing and plant sourcing to be carried out accordingly.



3. Acronyms and Abbreviations

ACF	Assistant Conservator of Forests
CCF	Chief Conservator of Forests
DARE	Department of Agricultural Research and Education
DFEWM	Department of Forests, Environment and Wildlife Management
DFO	Divisional Forest Officer
FERA	Food and Environment Research Agency (exec. agency of DEFRA)
FTA	Fast technology for Analysis of Nucleic Acid
HVNP	Hawaii Volcanoes National Park
ICAR	Indian Council of Agricultural Research
ISBCW	International symposium on the biological control of weeds
KCC	Kanchenjunga Conservation Committee
MTA	Material Transfer Agreement
NBPGR	National Bureau of Plant Genetic Resources
TNCH	The Nature Conservancy of Hawaii

Acknowledgements

The researchers and authors of this report very much appreciate the continued support of its sponsors, Landcare Research and TNCH.

We gratefully acknowledge NBPGR for their assistance in the administrative aspects of survey and export whilst our sincerest thanks go to Mrs Usha-Lachungpa of DFEWM for facilitating the issue of new permits for surveys in Sikkim and the CABI India team for all their support. Thanks also to the members of the Kanchenjunga Conservation Committee for their assistance, to Dr. Von Tschirnhaus for his taxonomic guidance and to Gary Houliston and team of Landcare for their molecular analysis. Special thanks also go to Andrew Gaunt for hosting repeat visits to his collection and for his generous contributions of plant material.



4.1 Background

This report details the fourth phase of work conducted on the biological control *Hedychium gardnerianum* during 2011.

4.2 Aims and Achievements

The aims of the phase 4 research were:

- To renew/continue collaboration agreements with NBPGR (Delhi) and DFEWM (Sikkim) and obtain permits to survey and collect
- To source and propagate approved test plant list for New Zealand and agree test plant list for Hawaii
- To undertake survey to Sikkim and export agents/host material (July)
- The identification, rearing and culturing of agents in India/UK
- Research into lifecycles/infection parameters and host specificity of selected agents (India/UK)
- Further prioritisation of agents for full host range testing
- Project promotion and follow up of opportunities for additional consortium funding at ISBCW in Hawaii (September)
- The use of molecular diagnostic results, where possible, to help inform/narrow geographical focus of surveys
- The compilation of the annual report with recommendations for future work based on the findings of phase 4

Table 1:	Aims a	and Ach	ievements	(Milestones	in bold)

AIMS	ACHIEVEMENTS
Renew/continue collaboration agreements with NBPGR and DFEWM	Project continuation under CABI –ICAR MoU was approved by the competent authority until December 2011. Collaborations with DFEWM were renewed and scientific staff earmarked for potential future field assistance/training
Obtain permits to survey and export	New application documents to survey/ collect specimens in Sikkim and transport them to Delhi containment facilities were successfully obtained from DFEWM. Survey and export were approved by ICAR/NBPGR and the National Biodiversity Authority informed.
Survey to India	Survey to Sikkim was undertaken from 14 th -23 rd of July 2011
Project promotion/profile raising/ and fund seeking	Oral presentation made and dedicated workshop held at 13 th ISBCW in Hawaii. Opportunities for consortium expansion followed up; meetings held with Azores stakeholder and promotional flyer produced
Host range testing initatiation	Choice feeding tests carried out with <i>Tetratopus</i> weevil and Zygaenid moth larvae. <i>Merochlorops dimorphus</i> rearing and rust culturing attempted.
Identification of natural enemies collected	Identifications made by NHM Museum and Bielefeld University experts, Germany.
Molecular characterisation of plants	FTA samples from the National <i>Hedychium</i> curator in the UK and from the native and invasive ranges were sent to Landcare for characterisation and preliminary results obtained
Shipments and propagation of test plants	Shipments of seeds were received from New Zealand and test plants sourced from the UK/France and grown in propagation for HR
Compilation of progress and final reports	Progress report was submitted in November 2011 and final report in February 2012

4.3 Administration

Personnel

CABI-UK

Djami Djeddour, Project manager, was accompanied by **Corin Pratt**, Project scientist for the July survey. Dr **Dick Shaw**, senior entomologist and invasives coordinator, continued to provide expertise and support for the project in the UK as required. UK Centre Director, Dr **Sean Murphy** provided managerial backstopping support in administrative negotiations.

CABI-India

Dr Ravinder Khetarpal, Country Director (India) and **Lalit Saini**, General Manager helped to coordinate extensions to the collaborative initiative with ICAR and provided logistical and administrative support for the survey.



Fig.1. Corin Pratt examines *Hedychium* stems in India

ICAR

Dr. T.P. Rajendran, Assistant Director General (Plant Protection), ICAR, responsible for authorizing survey and the new phase of collaborative project activities.

NBPGR

Dr. P. C. Agarwal, Head of Plant Quarantine Division managing staff associated with the project: **Dr. Kavita Gupta**, Senior entomologist, facilitated export process and identifications in India and responsible for cultures deposited at NBPGR.

DWFEM

Mrs Usha Lachungpa, Senior Research Officer at the DFEWM and point of contact for facilitating applications for survey and issue of permits following senior authorisation from the Chief Wildlife Warden (**Mr. N. T. Bhutia**) and Director of Research (**Mr. T. D. Ra**i). Also met and discussed the project with range Officer **Mr. Ongden Lepcha** and newly recruited Assistant Conservators of Forest, **Ms. Smita Shilal** and **Ms. Karma Choden** who may take more active collaborative roles in the future.

Collaboration -India

ICAR/NBPGR

Revisions were made to the overarching collaborative work plan (Phase III) between CABI and ICAR, which continues to include the *Hedychium* project activities under Component 2: Collaborative Research and Studies on the Biological Control of Invasive Plant Species and Indian Natural Enemies. In July 2011, the competent authority approved the survey activities and notified the National Biodiversity Authority as required. A project extension was subsequently approved until December 2011 and another extension letter was provided in January 2012 for ICAR approval, along with provisional work plans for the project to continue until December 2013 to better facilitate future continuation.

Export of insects previously prioritised for further study and deposited in the national collection were exported to the UK and any newly encountered species left with NBPGR staff for rearing and subsequent identification. Molecular samples in the form of FTA squashes were also exported to the UK.

Although the material transfer agreement now covers a number of prioritised species, the procedure for getting export approval of any new species still follows a strict protocol: duplicate sets of specimens must be collected/reared such that one is available for deposition and identification at IARI and one is held at NBPGR for verification at the time of export. Export itself can only be approved once the Export facilitation committee and DARE have given the go ahead to the IARI identifications. This process remains frustrating since it can often rely on successful rearing of immature phases of a species by NBPGR staff which is not always guaranteed.

DFEWM and KCC

New format permit forms were required for survey in Sikkim and the process was once again facilitated by Mrs. Usha Lachungpa. The permits were approved by the Chief Wildlife Warden and signed off by the Director of Forest (Research, Education and Extension) (see Appendix III for terms and conditions). A pre-survey meeting was held with Ms. Karma Choden Bhutia who had recently joined as Assistant Conservator of Forests (ACF) and Mr. Ongden Lepcha, Range officer, at the Gangtok headquarters to discuss the project progress and future needs. Ms Bhutia has an MSc in Entomology and was pursuing her PhD before the opportunity arose to join the DFEWM. As she is from South Sikkim and knows the area well it is anticipated that she could provide valuable support to the project in the future and join in the surveys to receive training.

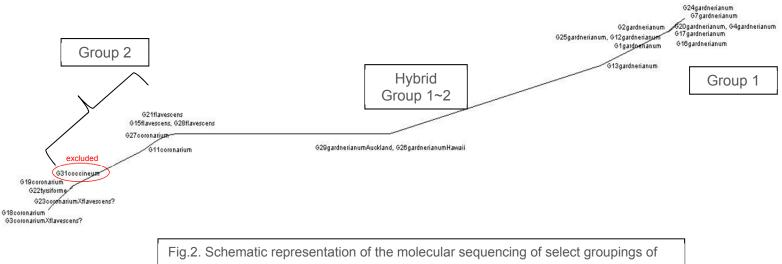
A brief meeting was held with the head of the KCC and approval given to collections and survey in the Kanchenjunga National Park where some of the best natural populations are to be found.

Collaboration -New Zealand, molecular work

Following the approval for export of plant squashes at the end of 2010, twenty eight FTA card samples of *Hedychium* spp were sent to Gary Houliston, Landcare Research in March 2011 (see Annual report 2010) from various locations in Sikkim and including FTA samples from Hawaiian *Hedychium gardnerianum* (from Waikamoi Preserve, East Maui) and other *Hedychium* spp. sourced from UK nurseries (provenance unknown).

During the survey in July, fresh samples of *Hedychium* material were collected on FTA and sent on and more *Hedychium* squashes were made from the UK national collection and sent in November 2011 to provide a larger sample size of material from the introduced and native ranges. Material was also requested from South Africa at the time of the biocontrol Symposium and FTA cards and protocol were sent to our contact in the Azores, Dr Mónica Moura, Assistant Professor and Curator of the Azorean Flora DNA Bank (Dec 2011) for collections there.

Molecular results



Hedychium samples (Courtesy of G. Houliston, Landcare Research)

Despite a small sample size for the "naturalised" *Hedychium*, the molecular fingerprinting results throw up some interesting preliminary results; **Group 1**-the *H*.

gardnerianum from India falls into a good grouping (all identical ITS sequences: G1, G4, G7, G12, G13, G16, G17, G20, G24); **Group 2** although difficult to tell apart genetically, *H. flavescens / H. coronarium / H. thyrsiforme* also form a group. Rather surprisingly however, the two "invasive" samples (from NZ and Hawaii), appear to be hybrids between **groups 1 and 2**:

H. "garderianum" from NZ and Hawaii is heterozygous¹ at three base positions –a diagnostic for *H. gardnerianum* from India and group 2. In group 2, all are the same except for some heterozygous base positions at non-informative sites (G27, G11, G18, G19, G23, G3, G22). *H. flavescens* (G15, G21, G28) only differs from the others by one consistent heterozygosity at a single site (i.e. these are all incredibly similar). These commonalities indicate possible hybridisation between the two main groups. This assumption is based on one gene region only however and since sample size was limited for the "introduced" group, further samples from the invasive ranges will need to be sequenced to confirm this. Other samples including *H. coccineum* were all very different from the rest, but still *Hedychium*.

The Bishop Museum's on-line resource of collections provides some information on Hedychium gardnerianum plants, but no confirmed source of introduction, within the Hawaiian Islands. A specimen from 1930 collected by A.F. Judd (Fig. 3) includes the note "Hedychium ...probably a hybrid, from Malay States)". Judd also collected a specimen that has been listed under H. gardnerianum in 1937, so these plants, whatever their origin, were becoming common enough to gain the notice of 1930's. collectors during the Further samples from the Azores, Hawaii and South Africa have been requested of contacts and should be forthcoming in 2012. Furthermore, Gary Houliston has indicated that



Fig.3. Herbarium voucher from Hawaii

checking material with a chloroplast marker to try to identify the maternal parent, and to check if the cross is consistent in one direction, may provide clues as to which

¹ Zygosity refers to the similarities of alleles, where alleles are one of two or more forms of a gene or a genetic locus (generally a group of genes) for a trait in an organism. If both alleles are the same, the organism is homozygous for the trait. If both alleles are different, the organism is heterozygous for that trait.

theory to chase. This parallel research is increasingly important as the molecular make-up of the target weed and any inherent hybridisation will have implications on agent selection and specificity requirements.

Southeast Asia is thought to be the centre of present Zingiberaceae distribution and species diversity. Fossil Zingiberaceae have been recorded in strata of the late Cretaceous and early Tertiary from Europe, North America and India. "The family was probably common to very early Laurasia and West Gondwanaland" (Raven & Axelrod, 1974). As the climate of Europe and North America became cooler, the Zingiberaceae gradually disappeared, but in Southeast Asia, which was less influenced by glaciation, the Zingiberaceae continued to

The traditional taxonomy of Hedychium spp. was largely based on morphology such as the bracts arrangement, number of flowers per bract and petal colour etc, however in recent years phylogenetic characterisation carried out with many Chinese species has shed further light on relationships using SRAP (sequencerelated amplified polymorphism) markers. A number of key papers have been published in Chinese looking at the role of phylogenetic relationships in parental selection. There are 29 species distributed in the tropical and sub-tropical regions of China and genus is well known for its medicinal. culinary and horticultural attributes (Gao et al., 2008).

develop (Telin, 1994).

Hedychium spp. continue to pose taxonomic and typification problems. The research into the molecular phylogenetics of Hedychium species is fast evolving and Hu & Lui (2010) corroborated the work of

Fig.4. *Hedychium* species in Madeira courtesv of A. Gaunt (FERA)



Fig.5. An illustration of *Hedychium speciosum* in Wallich's Plantae Asiaticae rariores of 1832

Tom Wood (unpublished-Pers. Com.) showing that the Chinese species H.

bijiangense is identical to *H. gardnerianum*. In addition, the epithet *H. gardnerianum* (Sheppard ex J. B. Ker Gawler, Bot. Reg. 9: t. 774 (1823)) which is considered to be valid and synonymous with the earlier *H. speciosum* (N. Wallich, Flora indica 1: 13 (1820)) may no longer stand. Wallich's *Hedychium speciosum* dates from 1820 in Roxburgh's Flora indica (<u>http://www.botanicus.org/page/784350</u>) and so one would assume that as Sheppard's description of the species in "Hort. Liverpool" was made three years later, *H. speciosum* should take precedence, over *H. gardnerianum* according to the rules of priority. The relative merit of a nomenclatural change would need to be established however.

More on this will potentially be published in the journal *Taxon* in the next year or so by Tom Wood (Pers. Com.) and further information can be obtained at: <u>http://www.users.globalnet.co.uk/~drc/hedychium_gardnerianum.htm</u>

With over 100 horticultural varieties bred worldwide and interspecific crossing occurring in the field the confused taxonomy and nomenclature of *Hedychium* species is illustrated by the plant called *H. gardnerianum* in the Portugese archipelago of Madeira (right) which appears to be an entirely different *Hedychium* (e.g.*H. flavum* or a cross at the very least-A. Gaunt, Pers. Com.).

Collaboration- UK

Two visits were made in June and November to the collection held by Andrew Gaunt, the national curator of *Hedychium* species in Chichester, UK, both for propagation material and for FTA sampling.

http://www.chichestergingers.co.uk/index.html

A list of all species and cultivars held can be found in Appendix IV.





4.4 Outputs

Workshop and Presentations

The XIII International Symposium on Biological Control of Weeds (ISBCW 2011) was held on the Kohala Coast of Big Island, Waikoloa, Hawaii from September 11th-16th 2011. Djami Djeddour and Dick Shaw participated and the conference provided a good opportunity to meet sponsors and discuss the research.

The ISBCW is a quadrennial international gathering of scientists and managers working in biological control of weeds. It's a forum which has long provided a unique and important opportunity for international colleagues to share experiences, research and plan future collaborations. The meeting in Hawaii also provided a great opportunity to review a century of biocontrol in the Pacific and discuss emerging issues as well as past and present activities in invasive plant management across the globe.

Djami Djeddour presented an overview of the project so far ("Can wild gingers ever be tamed? The search for natural enemies hots facilitated up") and а workshop on Wild gingers. was The workshop а chance for anyone with an interest in wild gingers to find out more about the

research to date and how it



Fig.7. Djami Djeddour presenting at the XIII ISBVW in Hawaii

could be tailored to meet the needs of more stakeholders. Identifying potential opportunities to grow the consortium was at the heart of discussions and representatives from Hawaii's Department of Land and Natural Resources, The Nature conservancy, Pacific Cooperative Studies Unit coordinating group on alien spp. and Department of Agriculture as well as scientists from Landcare Research New Zealand and Agricultural Research Council in South Africa (PPRI) attended to provide their insight into the spread of the weeds, public perceptions of the problem and offer advice on likely test plant list requirements, particularly in the light of possible conflicts of interest a biological release may face from the public and horticultural trade in Hawaii. The general consensus was that in areas of dense monocultures, chemical and mechanical control are neither feasible nor environmentally sound and that in Hawaii management is largely confined to outlier populations to try to prevent further recruitment and spread. It was agreed that public awareness campaigns and highlighting the negative impacts that these plants have on all the Hawaiian Islands should be a concerted mission and pre-emptive strategy to any biocontrol release. Details of the project were forwarded to all those in attendance to take forward to potential sponsors. Further discussions were held about the test plant list for Hawaii with Neil Reimer from the Hawaii Department of Agriculture and Tracy Johnson from USDA but a definitive list has yet to be agreed.

Promotion

 A promotional flyer (below) was produced to take to Hawaii and to use for general promotion at conferences and meetings and awareness raising among potential stakeholders.



- A meeting was held in November 2011 with Assistant Professor Mónica Moura, Curator of the Azorean Flora DNA Bank @ AZB, working in the Department of Biology, University of the Azores whilst she was on sabbatical at the Natural History Museum to investigate potential funding avenues and Azorean PhD opportunities linked with the project.
- Discussions with Andrew McConnachie (ARC-PPRI) during and subsequent to the Hawaii Symposium highlighted the problem of *H. gardnerianum* in the province of KwaZulu-Natal, South Africa. As a result, a request for funding has been submitted to Working for Water (PPRI's national & main project funder) for a contribution to the consortium over a 3 year period. A decision is expected in March 2012.

5. Surveys

5.1 India

The sites previously established as being the most consistent in terms of natural enemy pressure and the most natural were once again visited in 2011, across North, South, East and West Sikkim. A total of twelve sites were sampled over the ten day survey period, devoting particular attention on repeat visits to the protected Kanchenjunga National Park and the Himalayan Zoological Park. Details are listed in Appendix I.

Seeds and young seedlings were collected direct from parent plants (Fig. 10) at one site where the seeds had germinated before detaching from the parent plant. *Hedychium gardnerianum* plants were found as seedlings, fruiting/seeding plants and any intermediate stages in between (Fig. 9). As the survey coincided with the monsoon, the forests were lush and many species were found in flower which had

not been so previously (Figs. 11 & 12).



Fig.9. *H. gardnerianum* plants at different stages





Fig.11. H. coccineum (poss hybrid)

Fig.10. "Viviparous" *H. gardnerianum*, seeds germinating on parent plant



Fig.12. Clump forming *Cautleya spicata* plants (Zingiberaceae)

Night and day temperatures were recorded in Gangtok (18°C-25°C) in order to inform the settings for CE rooms for subsequent host range studies.

5.2 Hawaii

A mid symposium tour of Hawai'i Volcanoes National Park enabled us to see the *H. gardnerianum* infestations first hand *and* subsequent trips to the north of the Island and Akaka Falls State Park provided endless views of *H. coronarium* and *H. flavescens* monocultures.



Fig.13. Park ranger points to *H. gardnerianum* stands in Hawaii Volcanoes National Park

5.3 Plant propagation

Seeds from New Zealand were received in July and a good stock of the representative test plants is now being grown in CABI's propagation glasshouse. With the exception of *Alpinia purpurata* (purchased from French nurseries), all plants are relatively easy to source from the UK and *Hedychium* plants and rhizomes available all year round from the National collection.

As the test plant list for Hawaii has not been agreed yet, plant sourcing has been restricted to the New Zealand needs, although some overlap is expected. Seeds from Hawaii are to be sent in 2012 but in the meantime, propagation from rhizome division for the Hawaiian *H. gardnerianum* has worked well.

The *Hedychium* plants maintained in the NBPGR containment facilities for rearing purposes did not fare well and more rhizome and seed material will need to be collected for propagation in India in 2012.

6. Natural enemies

The following section provides information on the fungal pathogens and arthropod natural enemies collected from *H. gardnerianum* in 2011. Insect/fungal specimens were once again sent for formal identifications by respective experts in the Natural History Museum, Bielefeld University and at CABI E-UK.

In addition to the species described below, a number of miscellaneous insect species were also found which have not been detailed. These include a leafminer on *H. gardnerianum*, found feeding in a seedling leaf but which died in transit and leaf miners on *H. coronarium* deposited at NBPGR for rearing.

6.1 Fungal natural enemies

Fungal natural enemies continued to be under represented on *Hedychium* hosts despite the perpetually damp and moist conditions afforded by the monsoon rains. The rust pathogen on *H. gardnerianum* seedlings was observed at the same site as previously found and formally identified.

Rust Fungus : *Puccinia roscoeae* Barclay [Basidiomycota: Teliomycetes:

Uredinales: Pucciniaceae]

Reference: Paul Sydow & Hans Sydow (1904) *Monographia Uredinearum seu specierum omnium ad hunc usque diem descriptio et adumbratio systematica: 1. The genus Puccinia* (Monograph of the



Fig.14. *P. roscoeae* uredinia on *H. gardnerianum* seedling

Uredinales: all species currently known, described and systematically listed) 4 vol. pp. 1 - 972.

"Soris teleutosporiferis hypophyllis, maculis pallidis insidentibus, minutis, subconfluentibus; uredosporis immixtis ovatis, sparse echinulatis, aurantiacis, 28=18; teleutosporis oblongis, apice rotundatis v. lenifer acuntiusculis, incrassatis, medio leniter incrassatis, basi plerumque rotundatis, levibus, brunneis, ca. 32=15-17; pedicello brevi."

Based on morphology, the rust on *H. densiflorum* (?) and *H. gardnerianum* seedlings has been identified as *Puccinia roscoeae*, described from leaves of *Roscoea alpina* (Zingiberaceae) from Shimla (Western Himalayas). (Descr. List Uredineae Simla II: 237 (1889).

This rust has also been reported from a number of Zingiberaceae hosts (Farr & Rossman, 2012): *Camptandra yunnanensis* Loes., a synonym of *Caulokaempferia yunnanensis* (Tai, 1947), *Cautleya cathcartii* from China and the Himalayas, *Cautleya lutea* from India, *Globba hookeri*, *Globba clarkei* Bak. (Sydow & Mitter, 1933) and *G. racemosa* from India and Nepal respectively, on *Hedychium acuminatum* and *H. spicatum* from India and the Himalayas respectively. Other Roscoea species are also reported hosts: *Roscoea auriculata*, China; Himalayas, *Roscoea intermedia*, Yunnan, China; *R. purpurea* from Nepal, China and Himalayas (Sydow, Mitter & Tandon, 1937); *Roscoea tibetica*, China; *Roscoea yunnanensi*,: China, Himalayas.

R. alpina, like other species of *Roscoea*, grows in cold mountainous regions and it is likely that this rust's wide reported host range will be narrowed through specialization or specificity of different pathotypes on certain genera and maybe even species as is seen with a number of other *Puccinia* species.

Attempts to inoculate seedlings from New Zealand and India with the very limited spore material were unsuccessful but it is possible that viability of spores decreases the longer the leaves are pressed. Priority will be given to collecting as many live rusted plants as possible for export to try to establish specificity, virulence and infection parameters.

6.2 Arthropod natural enemies

DIPTERA

CABI Ref Hed11-1001/1022 (As Hed10-1035-See identification in 2010 report by Dr M. Von Tschirnhaus, Bielefeld University, Germany)

Identification

Merochlorops dimorphus Cherian 1991 (Chloropidae: Oscinellinae)



Fig.15. Mature larva of *M. dimorphus*



Fig.16. Pupa *of M. dimorphus* in *H. gardnerianum* shoot tip



Fig.17. Potential exit hole



Fig.18. Adult *M. dimorphus* in popup rearing cage

Habit/host range

This fly continued to be ubiquitous on *H. gardnerianum* plants and was not found on other *Hedychium* species. The typical stunting symptoms and flower aborting were again observed (Fig. 19). Most were collected as larvae (young and mature) in stems for export to the UK and no adults were seen in the field. As adults emerged on the road, a makeshift rearing cage was

set-up with *H. gardnerianum* young plant as host for



Fig.19. Stunted H. gardnerianum plant with M. dimorphus in tip

oviposition but no egg laying or mating was observed.

Whilst a number of shoot mining Chloropid flies have been investigated for biological control of weeds (e.g. *Platycephala planifrons* against *Phragmites australis*, Häfliger *et al*, 2005) many Chloropids are Inquilines and only feed saprophagously on shoots already damaged by other herbivores. No traces of other herbivores have been found in the stems but Sciarid flies (*Prosciara* species) have been found to emerge from "dead heart" stems and

determining that *Merochlorops dimorphus* is the causal agent is important. To this end, an on the road

experiment was carried out using a mid- stage *M. dimorphus* larva, which was inserted into a fresh, cut stem of *H. gardnerianum* to investigate primary feeding, if any (Fig. 20). A leading hole was formed using a sterilised needle and the larva entered the shoot willingly and was sealed in with damp tissue paper and tape. A control stem was also set up and hole made to compare physical



Fig.20. *M. dimorphus* larva moving into cut tip



Fig.21. M. dimorphus pupa in cut tip

damage symptoms after a comparable time period. After 12 days, the stems were carefully dissected.

The stem with larva was blackened and mushy inside with evidence of frass and the larva had pupated (Fig. 21). The pupa did not hatch however but the pre-emergent adult could be seen inside. The control stem had also turned black and mushy inside as the tissue had necrosed (Fig. 22)

This experiment will require tweaking and replication as it was carried out on the road rather opportunistically but the evidence of frass and further development of the larva bodes well.

Rearing

This fly is proving difficult to rear. Despite collecting 60-80 stunted stems for dissection once in the UK, adult emergence was once again frustratingly asynchronous such that a maximum of only 8-10 flies were ever exposed to

mature and young *H. gardnerianum* plants from New



Fig.22. Control stem

Zealand and Hawaii in large and small cages with honey feeders. After a week of exposure to the plants, the flies were relocated onto fresh material and all plants exposed to the *Merochlorops* subsequently checked for signs of egg laying/larval feeding but none were found. Destructive examination of exposed plants after 4 weeks showed no evidence of mining or egg laying either. The pending issue of the invasive *H. gardnerianum* being a potential hybrid further complicates things and the possibility remains that the fly is too specific and will only attack the "pure" *H. gardnerianum* found in India. This also merits further investigation so seeds, plants/rhizomes from India will be collected in large numbers to test this theory further.

Some chloropid larvae move into the soil on hatching from eggs laid on the shoot base near the soil and enter shoot buds, hibernating close to the growing point to be lifted in spring. Little is known about the life history of *M. dimorphus* and further observations in the field across the season are required to ascertain life habit and facilitate rearing in guarantine.

It would also be worthwhile confirming whether the Sciarid flies are definitely secondary invaders, feeding on decayed plant material. For instance as with so many saprophagous chloropids, they may infest the plant with specific bacteria (passed from the mother to the egg, then invading the larval salivary glands and from there

with the mouth hooks into the plant tissue) which become their host food. The larval filter apparatus can be studied by Professor von Tschirnhaus for instance to see if it has the sieve for filtering the bacteria.

Biocontrol potential

Remains high.

Other Chloropidae-updated identifications

A number of tentative identifications covering a complex of gregarious Diptera were made by the Natural History Museum in late 2010 which were subsequently sent to the Chloropid expert, Dr. von Tschirnhaus, in Germany for confirmation. The following are updates and corrections to the 2010 report.

CABI Ref: Hed10-1036c ex *H. gardnerianum* (identified by Nigel Wyatt, NHM) and Hed10-1027a ex *H. flavescens*

Identified in 2010 as *Chloropsina* sp. (Chloropinae : Chloropidae) these have subsequently been identified as *Merochlorops* sp, n.1.(aff. (similar to) *dimorphus*)

CABI Ref Hed09-143b previously tentatively identified as *Rhodesiella* sp.? collected from a *H. gardnerianum* shoot (as gregarious pupae), subsequently identified as *Neoloxotaenia gracilis* (de Meijere, 1908) Chloropinae.

The species identified from edible ginger, *Zingiber officinale* as *Thressa* sp. nr. *spuria* (Chloropinae) have since been confirmed as *Thressa* sp. but belonging to one of the three species :*punctifer* de Meijere, *anderssoni* Narchuk and *apicalis* de Mejeire. The only keys available are in the Russian

language however and since some *Thressa* species are sexually dimorphic both sexes would be needed to make accurate identifications.




Fig.23. *M*. aff. *dimorphus* ex *Hedychium* spp.



H. gardnerianum

LEPIDOPTERA

Identifications by Martin Honey (NHM) CABI ref: Hed11-1031 and Hed11-1037 *Camadena acutipennis* (Moore 1888) and *Camadena vespertilionis* (Moore 1888), Thyrididae,





Fig.25. *C. acutipennis* ex *H. gardnerianum*

Fig.26. C. vespertilionis ex H. coronarium

As reported in the 2010 annual report, little is known about the biology of these picture wing leaf moths and Thyridid specimens are rare in museum collections. They alone make up the Thyridoidea superfamily, which is sometimes included in the Pyraloidea (although not supported by cladistic analysis).

Camadena acutipennis is a repeat identification of Hed10-1057, and was again collected from *H. gardnerianum* in West Sikkim. *Camadena vespertilionis* is a new identification however and was collected from *H. coronarium*.

These are listed as synonyms in the NHM LepIndex <u>http://www.nhm.ac.uk/research-curation/research/projects/lepindex/search/index.dsml</u> but a note by Michael Shaffer, the authority on the superfamily, confirmed that they were in fact good species.

These similar looking leaf-folder moths (and their larvae) are fairly ubiquitous on *Hedychium* spp. and the characteristic folding of leaves has been observed on other Zingiberaceae hosts so the fact that there may be different species is of great interest as it may reveal a degree of specificity.

The folding pattern looks to differ slightly on the different host species (Figs. 28 & 30) with rounded cuts and straight cuts at the margins but these can be variable depending on larva number per leaf and leaf/larva size.




Fig.27. C. acutipennis larva on H. gardnerianum

Fig.28. C. acutipennis leaf folding on H. gardnerianum



Fig.29. C. vespertilionis larva on H. coronarium



Fig.30. C. vespertilionis leaf folding and emerged adult on H. coronarium

Potential

This ubiquitous folder may in fact be a complex more host-specific species within the Camadena genus and will be collected from as many hosts as possible for further identifications and to establish host range and specificity within the Hedychium genus.

Identification (CABI ref: Hed11-1023 & Hed11-1047) by Martin Honey, NHM

These specimens proved a challenge for the taxonomist to identify. Described as another species of the genus Artona (Zygaenidae: Procridinae), it is likely to be a close ally to A. chorista Jordan 1907, which itself may be a species complex, but it is in fact almost certainly an **undescribed species** of **Zygaenidae**, and could even be from the genera Amuria or Pseudoamuria or Pseudoarbudas. NHM taxonomists believe that the type series of Artona chorista



Fig.31. Undescribed Zygaenid moths ex *H. flavescens/H. coronarium*

represents more than one species. This is recognised as a difficult group; there are several undescribed species, none of which belong to real '*Artona*'. The latter is more or less restricted to many species with yellow spots or stripes whose larvae feed on Poaceae (bamboo etc.). The species with habitus similar to *Artona chorista* (as with this species) form a group related to *Amuria* and *Pseudoamuria*. Perhaps it is possible to assign most of them into these two genera. The larvae of most of these species feed on Zingiberaceae, Musaceae etc. The 2010 report detailed another Zygaenid, *Artona flavipuncta,* from *H. gardnerianum* and preliminary host range had revealed feeding on *A. zerumbet* in choice tests.

Larval host range

Larvae of this undescribed moth were found on *H.coronarium* (Ref: Hed11-1036) (Fig. 32) on the Darap road site and *H.flavescens* (?)(Ref: Hed11-1047) (Fig. 31) in the Himalayan Zoological Park (HZP) causing extensive damage and skeletonising whole leaves. As the DNA work revealed however, identifications of the *H. flavescens/ coronarium* group can be quite difficult because they are very similar and in the HZP, a number of *H. gardnerianum*, *H. flavescens* and *H. coronarium* cohabit so hybridisation or misidentification of host could be a possibility. The larvae were not found on adjacent *H. gardnerianum* however and these plants are unmistakable. In addition to field host range observations, multiple choice tests were carried out in the lab on larvae collected from the HZP.





Fig.33. Larvae on *H. flavescens* (?) in field

Single choice tests (see Appendix II)

Single choice tests carried out on the road with larvae ex *H. coronarium* (Ref. Hed-1036) and given a choice of *H. coronarium* and *H. gardnerianum* showed a preference *for H. coronarium* after 4 days of testing.

More extensive choice tests were done with Hed11-1047 larvae ex. *H. flavescens* (?) once in the UK with a view to sustaining tests against as many test plants as possible until the larvae pupated and then setting up all emerging adults in choice arenas for oviposition and rearing. No choice tests were not carried out so as to maximise numbers of adults for rearing but unfortunately no egg laying was achieved and several individuals were parasitised, further impacting on population available for studies (see Hymenoptera section). Also due to limited numbers of larvae available to test and wanting to maximise the preliminary assessment of host range of larvae before pupation, larvae pre-exposed to host choices for a week were reused in new tests without starvation. This pseudoreplication is clearly not idead and future host range studies with greater numbers of young larvae will hopefully be able to follow individuals through to pupation in sustained single choice tests, in parallel with no choice larval tests and the multiple choice oviposition preferences of adults once hatched.

Single larvae were placed in small petri dishes with a choice of cut leaf from the test plant list (*Canna indica, Musa acuminata, Zingiber zerumbet, Alpinia zerumbet, Cucurma longa* and *H. gardnerianum* ex NZ) with *H. flavescens* as control in each case. Leaf pieces were replaced when either choice leaf material was completely or nearly all consumed and a score of 0, t, 1, 2, 3,4 or 5 allocated depending on extent of feeding where t=trace feeding and given a value of 0.5 for averaging purposes.

Results (Appendix II)

With the exception of *Alpinia zerumbet* where preference appeared to be equal to that for the control, the larvae showed a preference for their field host over other species. Ten adults emerged from pupae in total over a 2 week period and were set up in a multiple choice oviposition cage but no mating or egg laying was observed and so rearing was unsuccessful.

These tests are by no means definitive and represent a preliminary investigation into host range; larval feeding in the latter stages may have been influenced by imminent pupation and the feeding observed on the non-hosts needs to be tested in a no choice scenario to see if it will sustain development and if adults will oviposit on them in choice tests.

Potential

Since the *Artona* genus may be a species complex and there appear to be different species on the different *Hedychium* hosts, it is likely that some degree of specificity exists, as has been indicated in the literature. These gregarious feeders cause substantial foliar damage to their hosts despite parasitism (Hymenoptera) and warrant comprehensive investigation.

Other Lepidoptera-potential unknown

Ref Hed11-1011-Unidentified Lepidoptera larva (Fig. 34), likely Tortricid, feeding well on *H. gardnerianum* and producing web on leaf as seemed close to pupation. Found to be parasitized (see Hymenoptera).



Fig.34. Green larva found feeding on *H. gardnerianum*-pre-pupal

HYMENOPTERA

Ref: Hed11-1011a parasitoid of Hed11-1011 lepidoptera (identified by Gavin Broad of NHM) *Clinocentrus excubitor* (Haliday) (Braconidae: Rogadinae).

As this is almost certainly a species complex, this will most probably not be the true *excubitor*. This species was described from Western Europe, and this Indian specimen is more extensively red. However, it looks very similar structurally and *C. excubitor* has been recorded, apparently reliably, from Vietnam. *Clinocentrus* are usually parasitoids of Tortricidae, Pyralidae and Crambidae, groups with concealed larvae, with *C. excubitor* having been reared, probably reliably, from some tortricids (*Graphitarmata margarotana* and *Eucosmomorpha*). As with all rogadines, they distinctively mummify the host larva, in *Clinocentrus*,



Fig.35. Parasitoid *Clinocentrus excubitor*

when the host is a prepupa. Each species only attacks a narrow range of closely related host species, and the 'pupa' it was reared from is actually the mummified skin of the host caterpillar.

Hed11-1047a (identified by G. Broad)

This microgastrine braconid seems to be an undescribed species of Dolichogenidea. These. like other microgastrines, tend to be very host specific. There don't seem to be any Oriental species of Dolichogenidea that have been reared from procridines, although there are some of other (Protapanteles species genera and Microgaster). This Indian species has an unusually short ovipositor, like Dolichogenidea aethiopicus from Africa, which has also been reared from a zygaenid. However, D. aethiopicus is rather different, as well as being on the wrong continent.



Fig.36. Undescribed Dolichogenidea parasitoid ex undescribed Zygaenid lepidopteran

COLEOPTERA

CABI Ref: Hed11- 1015

Identification

Tetratopus sp. (Curculionoidea, Dryophthoridae, Rhynchophorinae, Sphenophorini)

This weevil was found on H. gardnerianum, H. flavescens and H. coronarium in the field at the Himalayan Zoological Park as well as one individual on another unidentified Zingiberaceae (Cautleya sp.?) near an H. gardnerianum stand.

Approximately 20 adults were exported to the UK and set up in cages in multiple choice tests in order to try to establish host range and egg laying. Weevils were allowed to feed for a week before moving remaining individuals into new multiple choice cages.

Multiple choice tests

Weevils were often seen aggregated around the exposed rhizomes of test plants (Fig. 37) but no eggs were laid and the culture died out after a month.

Results (Appendix II)

This weevil appears to have a fairly broad host range within the Zingiberaceae. Whilst a great

deal more feeding was observed on *Hedychium* species and the adults have not been observed on Cardamom but are consistently found associated with Hedychium

spp. in the field, heavy damage was observed in the lab on Zingiber zerumbet, Alpinia zerumbet (variegata) and Cucurma longa (turmeric). No feeding or minor probing only was observed on *Musa acuminata* (banana) and Canna indica respectively.

Fig.38. Tetratopus sp.feeding on Alpinia zerumbet



Fig.37. Tetratopus sp. feeding on H. flavescens rhizomes



Fig.39. *Tetratopus* damage on *H.gardnerianum* from New Zealand (left) and Hawaii (right)

Potential

Host range seems to be quite broad but further studies are needed to establish oviposition preferences of adults and no choice survival. Field observations suggest oligophagy but successful rearing of these weevils is key to progress. Early field surveys may help reveal egg laying strategy.

Other Coleoptera-potential unknown

The black weevil with the characteristic rostrum found feeding on *H. coronarium* and *H. gardnerianum* in 2009 (Ref Hed10-1040) was identified by Richard Thompson of NHM as **Baris sp. indet.**,- this species was not represented in the NHM collection (Curculionidae, Baridinae) so nothing is known about its biology or host range.

A similar weevil but with yellow spotting on its abdomen (ref: **Hed 11-1021**) was found on *H. coronarium* in 2011 in the Himalayan Zoological Park. This weevil has been identified as **Baris bispilota** Hope (Curculionidae, Baridinae) with a distribution range of Sikkim and Bengal but no information could be provided about its host range.



Fig.40. Baris sp. indet.



Fig.41. Baris bispilota

Ref: Hed11-1002

This single orange flea beetle was found on the first day of survey feeding on *H. gardnerianum* and continued to feed well in a tube on this host until its death. Roger Booth of NHM identified it as *Sphaeroderma* sp. (Coleoptera, Chrysomelidae, Alticinae) but could not match it to any named specimens in the collection so the identification could not be taken further.



Fig.42. *Sphaeroderma* sp. flea beetle on *H. gardnerianum*

7. Future Research

In early 2012, Landcare Research and TNCH confirmed funding for the 5th phase of the project and at the time of writing, confirmation of further funds from South Africa's ARC-PPRI was still pending. The research in 2012 will be focused on host range testing and establishing the potential and specificity of insects and pathogens. Two surveys will be carefully planned to maximise collection of all priority species and the recruitment of a semi-permanent entomologist in Sikkim will be investigated to allow closer monitoring and eventual regular shipment of agents. The potential hybridisation issue surrounding the *H. gardnerianum* from the invasive ranges needs elucidation as it may impact on host specificity trials. Additional invasive range material will be sourced for study.

Specific components of this phase will consist of:

- o Renewed collaboration/workplans with NBPGR/Sikkim's DFEWM
- Hawaiian test plant list approval and shipment, sourcing and propagation of species
- Two surveys to Sikkim and export of agents/host material (June and September/October)
- o Identification, rearing and culturing of agents in India/UK
- Research into lifecycles/infection parameters and host specificity of selected agents (India/UK)
- o Comprehensive host range testing of at least 2 agents
- Project promotion and follow up of opportunities for additional consortium funding at appropriate meetings
- Further use of molecular diagnostics, where possible, to help inform/narrow geographical focus of surveys
- Annual report compilation

8. References

Cherian, P. T. (1991). Studies on *Merochlorops* Howlett and *Paracamarota*, gen. nov. (Diptera: Chloropidae) from India and adjacent countries. *Journal of Oriental Insects* Vol. **25** pp. 53-68.

Farr D.F., & Rossman, A.Y. Fungal Databases, Systematic Mycology and Microbiology Laboratory, ARS, USDA. Retrieved February 17, 2012, from <u>http://nt.ars-grin.gov/fungaldatabases/</u>

Gao, L., Liu., N., Huang. B., & Hu, X. (2008). Phylogenetic analysis and genetic mapping of Chinese Hedychium using SRAP markers. *Scientia Horticulturae* **117**: 369-377.

Häfliger, P., Schwarzländer, M., & Blossey, B. (2005). Biology of *Platycephala planifrons* (Diptera: Chloropidae) and its potential effectiveness as biological control agent for invasive *Phragmites australis* in North America. *Biological Control* **34**, 302-311.

Hu, X. & Liu, N. (2010). Journal of Systematics and Evolution, 48: 146-151.

Raven, P. H. & D. I. Axelrod. (1974). Angiosperm biogeography and past continental movements. Ann. Missouri Bot. Gard 61:539–673.

Sydow, H., Mitter, J.H. & Tandon, R.N. (1937). Fungi Indici – III. *Annales Mycologici* **35**: 222-243.

Sydow, H. & Mitter, J.H. (1933). Fungi Indici I. Annals of Mycology, 31, 84-97.

Tai, F. L. (1947). Uredinales of Western China. Farlowia, 3: 95-139.

Telin, W. (1994). Phytogeography of the Zingiberaceae. *Journal of Tropical and Subtropical Botany* **2**(2):1-14.



Appendix I – Site details

Appendix II – Host range

Appendix III – Survey permit T&C

Appendix IV – List of *Hedychium* spp. and cultivars held in National collection, UK

APPENDIX I

SITES

Date	Site	Altitude (m)	Detail
14.07.11 (14-1)	Below Temi village		<i>H. coccineum</i> plants growing at edge of road
14.07.11 (14-2)	State Biodiversity park	1983	Large 40m stands of H.g roadside, planted and forest edge. Rust on seedlings and chloropid fly present
15.07.11 (15-1)	Himalayan Zoological Park (nr. Gangtok)	1900	H. flav, H. cor and H. gar populations; stunted/aborted tips collected, chloropid larvae, <i>Tetratopus</i> weevil and lep folder damage. Leaf miners on Hcor
16.07.11 (16-1)	Amlatin village Damthang to Tendong Hill	2130	H. gar population lower than usual. Some chloropid stunting, other vegetation regenerating
16.07.11 (16-2)	Tarku – Ravangla road	850	Pops. of planted H. cor and H.gar near Cardamom; Tetratopus weevils and brown and orange chrysomelid damage
17.07.11 (17-1)	Chemchey	2100	H. gar planted roadside, chloropid larvae+ pupae, flowering plants
18.07.11 (18-1)	KNP, Yuksam Kanchenjunga national Park	2055-2200	H. gar natural-collected stems with chloropid pupae and larvae + <i>Camadena</i> sp. on Hg
19.07.11 (19-1)	Yuksam road, Chinchia village	F	Ginger crop grown under corn. Newly planted due to landslide, no nat. enemies of interest
19.07.11 (19-2)	Pelling-Darap road		H. cor planted; Camadena leaf folding lep and gregarious Zygaenid
19.07.11 (19-3)	Darap road	1850	H. gar planted, leaf folder lep
19.07.11 (19-4)	Pelling-Darap road	1600	H. gar roadside, Tetratopus weevil on other Zingiberaceae/Cautleya?
20.07.11 (20-1)	KNP, Yuksam Kanchenjunga national Park	2055-2200	Leaf folder Camadena on Hgar. Collected many stems.
21.07.11 (21-1)	State Biodiversity park	1983	Collected 1 small rusted seedling and seeds for propagation
23.07.11 (23-1)	Himalayan Zoological Park (nr. Gangtok)	1900	Tetratopus weevil,gregarious (Zygaenid) on H. flav.

APPENDIX II-Host Range Tests

Single Choice Host range - Undescribed Zyganidae (2/8/11)

CABI ref Hed11-1047

Day	Rep	Canna indica	H.flav	Turmeric	Hf	Banana	Hf
1	1	0	3	0.5	1	0	2
1	2	0	0.5	0	2	0	2
1	3	0	4.5	0	1	0	5
1	4	0	5	0	3	0	5
1	5	0	2	0	4.5	0	1
1	6	0	3			0	1
1	7	0	3.5			0	5
3	1	1	4	4	4	0	5
3	2	0	5	0	4	0	2
3	3	0.5	3	3	4	0	5
3	4	0	5	3	4	0	5
3	5	0	4	3	5	0	1
3	6	0	4			0	5
3	7	0	5			0	1
6	1	1	1	4	3	0	5
6	2	0	0	0	1	0	4
6	3	0	5	2	1	0	0
6	4	0	4	3	1	0	5
6	5	0	2	4	5	0	4
6	6	0	2			0	3
6	7	4	4			1	5
vg day 3		0.2	4.3	2.6	4.2	0.0	3

Red numbers indicate pupation

Day	Rep	Zingiber zerumber (var)	H.flav	HG nz	Hf	Alpinia zerumbet	Hf
1	1	0	0.5	0	0	0	4
1	2	0.5	3	0	0	3	0
1	3	0	1	0	0	2	0.5
1	4	1	5	0.5	0.5	0	0
1	5	0	0	0	0	0.5	2
1	6	0	0.5	0	2	0	0
1	7	0	0	0	3	0	2
3	1	0.5	3	0	3	3	4
3	2	3	3	0	3	5	4
3	3	0.5	4	0.5	2	5	3
3	4	4	5	0	5		
3	5	0	5			3	2
3	6	0	4	0	4	1	2
3	7	0	0			0	2
7	1	2	3	2	4	0	0
7	2			3	5	0	0
7	3	0	2	3	4	0	0
7	4	0	0	2	3		
7	5	5	5			0	0
7	6	5	5	0	1	4	3
7	7					0	0
	avg day 3	1.1	3.4	0.1	3.4	2.8	2.8

Single Choice Host range - Undescribed Zyganidae (8.8.11)

Tetratopus sp. Host range tests

Multiple	choice- 20 adults		
Date	Test plant	Reps	Observation
28.7.11	H.gardnerianum ex Hawaii		3 Feeding damage to stem, leaves and rhizomes, deep holes and plants wilted
	Cucurma longa		1 >30 feeding holes in stems, trace feeding on leaves
	Alpinia zerumbet (variegata)		1 probe holes on all leaves, >20 feeding holes on stems
Multiple	choice- 19 adults		
2.8.11	H. gardnerianum NZ		1 Comprehenive feeding, plant snapped as result of stem damage
	Canna indica		1 Little feeding, 20-25 probing scars
	H. flavescens		Heavy feeding on leaves, stems and rhizomes, plant dead
	Zingiber zerumbet (variegata		1 Stem and leaf damage comprehensive
	Cucurma longa		1 Heavy feeding on 90 % of leaves, stem damage from base to tip, plant killed
Multiple	choice- 16 adults		
9.8.11	H. flavescens		Plant decimated, stem chewed and severed
	H. coronarium		Base of stem almost chewed through, damage to rhizomes
	H. gardnerianum ex nz		Rhizomes, stem leaves chewed and secondary fungal/bacterial rot as a result
	Cucurma longa		1 Stem damage feeding holes
	Canna indica		1 no feeding
Multiple	choice-8 adults		
17.8.11	Canna indica		1 No damage
	H. gar ex Hawaii		1 >10 feeding holes in stem only
	Musa acuminata		1 No damage
	H. coronarium		1 >50 fedding holes in stem from base to tip, plant wilted
	Zingiber officinale		3 >35 feeding holes in stem, plant wilted

APPENDIX III

Sikkim Research Permit T&C

Terms and Conditions for Research Permit holder

(i). Research permit holder shall liaise with concerned DFOs before starting fieldwork for proper coordination of field work and any assistance and inform the area DFO on completion of field works before leaving the field.

(ii). The Research permit holder shall not be entitled to collect the endangered species/ rare threatened species/ high valued plant except when permitted to do so by officer or authorized authority.

(iii). The Research permit holder shall not be entitled to collect the natural seeds/ propagule without the prior approval of State Government.

(iv). Research Permit holder shall not be entitled to patent anything related to wild diversity of Sikkim without the approval of Government.

(v). Any action detrimental to the forest areas and wildlife is cognizable under the Sikkim Forest Water Courses and Road Reserve (Preservation and Protection) Act, 1988,
Biodiversity Act, 2002, Wild Life (Protection) Act, 1972 and Environment (Protection) Act, 1986.

(vi). The applicant/s shall abide with all the conditions prescribed by the rules and regulations of Central and State Government for the time being in force in the State of Sikkim.

(vii). Researcher/s team will adhere to Do's and Don'ts in regards to the protection of biodiversity of the region and will be energy sufficient regarding provision of cooking, water, etc. No camp fires allowed.

(viii). Access and Benefit Sharing Mechanism is adopted as per the State Government approval.

(ix). No finding/ information related to the allowed research work shall be published without the prior consent of State Government /competent authority.

(x). Researcher shall declare the project / Research cost in the Application Form I at the time of application.

(xi). All the finding /information should be submitted to the soft copy and hard copy at the Research Sector.

(xii). The Beneficiary shall ensure that fee or any other levy according to law/ rules/ regulations in force within the State of Sikkim, are deposited with the competent authority as per prescribed mode and procedure.

(xiii). Director of Forest reserves the right cancellation of Research permit without assigning any reason thereof.

APPENDIX IV-List of *Hedychium* spp. and cultivars in UK National collection (©A. Gaunt, Fera)

As of Oct. 2011	235 Total
Affin Ellipticum	Crug Farm Plants, Griffith's Crossing Caernarfon, Gwynedd LL55 1TU
-	www.crug-farm.co.uk
Anne Bishop	Aloha Tropicals, 1247 Browning, Court, Vista, California 92083 USA
Apricot	Aloha Tropicals, 1247 Browning, Court, Vista, California 92083 USA
Aurantiacum	Himalayan Orchid Exports, Chilauney Botey, Relli Valley, Pundung
Himalayan	Khasmahal, Kalimpong 734301, Dist Darjeeling, W. Bengal, India
5	www.himalayanplants.org
	via Shopwhyke Nursery, Oving, Chichester, West Sussex PO20 2BL
Auranticum	Mulu Nurseries, Burford House, Tenbury Wells, Worcestershire, WR15 8HQ www.mulu.co.uk
Auranticum	The Living Rainforest / Trust for Sustainable Living, Hampstead Norreys
'Rainforest Red backed'	Berkshire RG18 0TN
Rumorest Rea Suchea	www.livingrainforest.org
Ауо	Stokes Tropicals, P.O. Box 9868, New Iberia, LA 70562, US
1190	www.stokestropicals.com
Baykoran	Peter Cooke, Derby, Derbyshire <u>peterfcooke@ntlworld.com</u>
Beni-Oran	Aloha Tropicals, 1247 Browning, Court, Vista, California 92083 USA
Beni-Sakigake	The Yokohama Nursery Co. Ltd, 15 Karasawa Minami-Ku Kanagawa, 232-
Dem-Sakigake	8587, Japan.
Betty Ho	Aloha Tropicals, 1247 Browning, Court, Vista, California 92083 USA
Big Betty	Plant Group Co Ltd, 30/3 Wichitsongkram Road, Ampoe Kathu, Puket 83120, Thailand www.plant-group.com
Brandie Saito	Montoso Gardens, PO Box 692, Maricao, Puerto Rico, 00606 USA
Dianaie Suite	www.montosogardens.com
Brevicaule BSWJ7171	Crug Farm Plants, Griffith's Crossing Caernarfon, Gwynedd LL55 1TU
	www.crug-farm.co.uk
Bright Yellow	Louisiana Nursery, 5853 Highway 182, Opelousas, LA 70570 USA
C P Raffill	John Jearrard, Cornwall T:07546 561041 www.johnjearrard.co.uk
Carneum	Peter Menzel, Hauptstrasse 134, 53489 Sinzig-Bad Bodendorf
Carnival	Plant Delights Nursery, USA
Carinivar	www.plantdelights.com
CC4729	John Jearrard, Cornwall T:07546 561041 www.johnjearrard.co.uk
Chrysoleucum	The Europa Nursery, PO Box 17589, London, E1 4YN
Chrysolededin	www.europa-nursery.co.uk
Cinnabar	Gingers Of Texas, 355 County Road 2288, Cleveland, Texas 77327
Cililiadai	www.gingersoftexas.com
Clown Suit	Tom Wood, Nurseryman, PO Box 100, Archer, Florida 32618, USA
CIUWII SUIL	www.oldcity.com order site: www.gingersgalore.com
Coccineium	KobaKoba, 2 High Street, Ashcott, Bridgwater, Somerset, TA7 9PL
	www.kobakoba.co.uk
angustifolium	
Coccineium angustifolium Doach	Louisiana Nursery, 5853 Highway 182, Opelousas, LA 70570 USA
angustifolium Peach	Chaggington Contro Loothonkord Deed Charrington Sam
Coccineum	Chessington Garden Centre, Leatherhead Road, Chessington, Surrey

Coccineum	Louisiana Nursery, 5853 Highway 182, Opelousas, LA 70570 USA
angustifolium Peach	
Coccineum auranticum	John Jearrard, Cornwall www.johnjearrard.co.uk
Coccineum auranticum	Plant Delights Nursery, USA www.plantdelights.com
Flaming torch	
Coccineum Bangledeshi	Plant Group Co Ltd, 30/3 Wichitsongkram Road, Ampoe Kathu, Puket
Orange	83120, Thailand <u>www.plant-group.com</u>
Coccineum BSWJ 5238	John Jearrard, Cornwall www.johnjearrard.co.uk
Coccineum Disney	Taro and Ti, Hawaian Foods and Tropical Plants, 7150 Orange Way,
	Lakeland, Fl 33810 USA www.taroandti.com
Coccineum Form 4	John Jearrard, Cornwall www.johnjearrard.co.uk
Coccineum Ganesh	KobaKoba, 2 High Street, Ashcott, Bridgwater, Somerset, TA7 9PL
	www.kobakoba.co.uk
Coccineum Orange	Louisiana Nursery, 5853 Highway 182, Opelousas, LA 70570 USA
Coccineum Orange	John Jearrard, Cornwall <u>www.johnjearrard.co.uk</u>
Brush	sonn sourrard, Connwarr <u>www.jonnjourrard.co.uk</u>
Coccineum Tara	Mulu Nurseries, Burford House, Tenbury Wells, Worcestershire
	www.mulu.co.uk
Coccineum Tara Red	Peter Menzel, Hauptstrasse 134, 53489 Sinzig-Bad Bodendorf
Coccineum Tata Keu	
	Plant Group Co Ltd, 30/3 Wichitsongkram Road, Ampoe Kathu, Puket
Orange	83120, Thailand <u>www.plant-group.com</u>
Consanguinem	Himalayan Orchid Exports, Chilauney Botey, Relli Valley, Pundung
	Khasmahal, Kalimpong 734301, Dist Darjeeling, W. Bengal, India
	www.himalayanplants.org
	via Shopwhyke Nursery, Oving, Chichester, West Sussex PO20 2BL
Corelli	John Jearrard, Cornwall www.johnjearrard.co.uk
Coronarium	Chessington Garden Centre, Leatherhead Road, Chessington, Surrey KT9
	2NF
Coronarium 'Thai	Plant Group Co Ltd, 30/3 Wichitsongkram Road, Ampoe Kathu, Puket
White Ginger'	83120, Thailand <u>www.plant-group.com</u>
Coronarium	Mulu Nurseries, Burford House, Tenbury Wells, Worcestershire, WR15 8HQ
Andromeda	www.mulu.co.uk
Coronarium Gold Spot	KobaKoba, 2 High Street, Ashcott, Bridgwater, Somerset, TA7 9PL
_	www.kobakoba.co.uk
Coronarium maximum	John Jearrard, Cornwall www.johnjearrard.co.uk
Coronarium urophyllum	Ballyrogan Nurseries, The Grange, Ballyrogan, Newtownards, County Down,
1 2	Northern Ireland, BT23 4SD
Coronarium x	KobaKoba, 2 High Street, Ashcott, Bridgwater, Somerset, TA7 9PL
Ellipticum	www.kobakoba.co.uk
Coronarium x	Springwood Nursery, Kevin Clift, Proprietor
Gardnerianum ' St	5 Southview Drive, Uckfield , E. Sussex TN22 1TA England
Martins'	Email: kevin@springwoodnurserysussex.co.uk
	www.springwoodnurserysussex.co.uk
Coronata Crema	Montoso Gardens, PO Box 692, Maricao, Puerto Rico, 00606 USA
	www.montosogardens.com
Cylindricum	Peter Menzel, Hauptstrasse 134, 53489 Sinzig-Bad Bodendorf
Cymuncum	1 Cier Michzer, Haupisnasse 134, 33467 Shizig-Dau Douchuoli
Danial Weaks	Plant Delights Nurgery, USA
Daniel Weeks	Plant Delights Nursery, USA
	www.plantdelights.com

KobaKoba, 2 High Street, Ashcott, Bridgwater, Somerset, TA7 9PL
www.kobakoba.co.uk
Www.kobakoba.co.uk Winchester Growers, Winnall Down Farm, Fair Lane, Winchester, SO21 1HF
Himalayan Orchid Exports, Chilauney Botey, Relli Valley, Pundung
Khasmahal, Kalimpong 734301, Dist Darjeeling, W. Bengal, India
www.himalayanplants.org
via Shopwhyke Nursery, Oving, Chichester, West Sussex PO20 2BL
Mulu Nurseries, Burford House, Tenbury Wells, Worcestershire, WR15 8HQ
www.mulu.co.uk
John Jearrard, Cornwall <u>www.johnjearrard.co.uk</u>
John Jearrard, Cornwall www.johnjearrard.co.uk
John Jeanard, Contwan <u>www.johnjeanard.co.uk</u>
John Jearrard, Cornwall www.johnjearrard.co.uk
John Jeanard, Contwan <u>www.johnjeanard.co.uk</u>
John Jearrard, Cornwall www.johnjearrard.co.uk
John Jeanard, Contwart <u>www.johnjeanard.co.uk</u>
John Jearrard, Cronwall www.johnjearrard.co.uk
KobaKoba, 2 High Street, Ashcott, Bridgwater, Somerset, TA7 9PL
www.kobakoba.co.uk
Plant Delights Nursery, USA www.plantdelights.com
John Jearrard, Cornwall <u>www.johnjearrard.co.uk</u>
KobaKoba, 2 High Street, Ashcott, Bridgwater, Somerset, TA7 9PL
www.kobakoba.co.uk
KobaKoba, 2 High Street, Ashcott, Bridgwater, Somerset, TA7 9PL
www.kobakoba.co.uk
Louisiana Nursery, 5853 Highway 182, Opelousas, LA 70570 USA
KobaKoba, 2 High Street, Ashcott, Bridgwater, Somerset, TA7 9PL
T: 01458 210607 F: 01458 210650 <u>www.kobakoba.co.uk</u>
Mulu Nurseries, Burford House, Tenbury Wells, Worcestershire, WR15 8HQ
www.mulu.co.uk
KobaKoba, 2 High Street, Ashcott, Bridgwater, Somerset, TA7 9PL
www.kobakoba.co.uk
Plant Group Co Ltd, 30/3 Wichitsongkram Road, Ampoe Kathu, Puket
83120, Thailand <u>www.plant-group.com</u>
KobaKoba, 2 High Street, Ashcott, Bridgwater, Somerset, TA7 9PL
www.kobakoba.co.uk
The Yokohama Nursery Co. Ltd, 15 Karasawa Minami-Ku Kanagawa, 232-
8587, Japan.
Pascal Bartkowski, Tropique Production, Chemin du Tuc, 40990 Herm.
tropiqueproduction@orange.fr
Pascal Bartkowski, Tropique Production, Chemin du Tuc, 40990 Herm.
tropiqueproduction@orange.fr
John Jearrard, Cornwall T:07546 561041 www.johnjearrard.co.uk
Gingers Of Texas, 355 County Road 2288, Cleveland, Texas 77327
www.gingersoftexas.com
KobaKoba, 2 High Street, Ashcott, Bridgwater, Somerset, TA7 9PL
www.kobakoba.co.uk
<u>WWW.KOBAKOBA.CO.UK</u> Mulu Nurseries, Burford House, Tenbury Wells, Worcestershire, WR15 8HQ

Flavum	Chessington Garden Centre, Leatherhead Road, Chessington, Surrey KT9 2NF
Flavum 'Chryso'	Plant Group Co Ltd, 45 Moo 2, Loyung, Tanguatung, Phangnag, Thailand, 82140 www.plant-group.com
Flavum Hybrid	Beeches Nursery, Village Centre, Ashdon, Saffron Waldon, Essex CB10 2HB www.beechesnursery.co.uk
Forrestii	KobaKoba, 2 High Street, Ashcott, Bridgwater, Somerset, TA7 9PL www.kobakoba.co.uk
Forrestii (Diels)	John Jearrard, Cornwall www.johnjearrard.co.uk
Forrestii (Hort)	John Jearrard, Cornwall www.johnjearrard.co.uk
Forrestii 'Paksong'	Plant Group Co Ltd, 45 Moo 2, Loyung, Tanguatung, Phangnag, Thailand, 82140 <u>www.plant-group.com</u>
Four Way	Louisiana Nursery, 5853 Highway 182, Opelousas, LA 70570 USA
Frilly White	Louisiana Nursery, 5853 Highway 182, Opelousas, LA 70570 USA
Gahili	Aloha Tropicals, 1247 Browning, Court, Vista, California 92083 USA
Gardenerianum BSWJ 7155	John Jearrard, Cornwall www.johnjearrard.co.uk
Gardner Waters	Plant Group Co Ltd, 30/3 Wichitsongkram Road, Ampoe Kathu, Puket 83120, Thailand <u>www.plant-group.com</u>
Gardnerianum	The Europa Nursery, PO Box 17589, London E1 4YN
Gardnerianum	Plant Group Co Ltd, 30/3 Wichitsongkram Road, Ampoe Kathu, Puket
'Bhutanese Kahili'	83120, Thailand <u>www.plant-group.com</u>
Gardnerianum	Himalayan Orchid Exports, Chilauney Botey, Relli Valley, Pundung
Himalayan	Khasmahal, Kalimpong 734301, Dist Darjeeling, W. Bengal, India
5	www.himalayanplants.org
	via Shopwhyke Nursery, Oving, Chichester, West Sussex PO20 2BL
Gardnerianum 'Thai	Plant Group Co Ltd, 30/3 Wichitsongkram Road, Ampoe Kathu, Puket
Kahili'	83120, Thailand <u>www.plant-group.com</u>
Gardnerianum BSWJ 2524	John Jearrard, Cornwall <u>www.johnjearrard.co.uk</u>
Gardnerianum	Plant Delights Nursery, 9241 Sauls Road, Raleigh, North Carolina USA
compactum	www.plantdelights.com
Gardenerianum Typ. Menzel	Peter Menzel, Hauptstrasse 134, 53489 Sinzig-Bad Bodendorf
Gardnerianum Pallidum	KobaKoba, 2 High Street, Ashcott, Bridgwater, Somerset, TA7 9PL www.kobakoba.co.uk
Gardnerianum x	KobaKoba, 2 High Street, Ashcott, Bridgwater, Somerset, TA7 9PL
coronarium Great Dixter	www.kobakoba.co.uk
Gardnerianum x	KobaKoba, 2 High Street, Ashcott, Bridgwater, Somerset, TA7 9PL
coronarium tresco	www.kobakoba.co.uk
Giant White Thai	Plant Group Co Ltd, 30/3 Wichitsongkram Road, Ampoe Kathu, Puket 83120, Thailand <u>www.plant-group.com</u>
Giant Yellow Hybrid	Aloha Tropicals, 1247 Browning, Court, Vista, California 92083 USA
Giffithianum	Winchester Growers, Winnall Down Farm, Fair Lane, Winchester, SO21 1HF
Glacum	Gingers Of Texas, 355 County Road 2288, Cleveland, Texas 77327
	www.gingersoftexas.com
Gold Flame	www.kobakoba.co.uk

Gold Spot	The Europa Nursery, PO Box 17589, London, E1 4YN	
e e a spor	www.europa-nursery.co.uk	
Gold Spot Himalayan	Himalayan Orchid Exports, Chilauney Botey, Relli Valley, Pundung	
	Khasmahal, Kalimpong 734301, Dist Darjeeling, W. Bengal, India	
	www.himalayanplants.org	
	via Shopwhyke Nursery, Oving, Chichester, West Sussex PO20 2BL	
Golden Butterfly	Gingers Of Texas, 355 County Road 2288, Cleveland, Texas 77327	
	www.gingersoftexas.com	
Golden Glow	Stokes Tropicals, P.O. Box 9868, New Iberia, LA 70562, US	
	www.stokestropicals.com	
Golden Heart	Peter Menzel, Hauptstrasse 134, 53489 Sinzig-Bad Bodendorf	
Gracile	The Europa Nursery, PO Box 17589, London, E1 4YN	
	www.europa-nursery.co.uk	
Gracile glaucum	John Jearrard, Cornwall www.johnjearrard.co.uk	
Gracilis	Aloha Tropicals, 1247 Browning, Court, Vista, California 92083 USA	
Great Dixter	KobaKoba, 2 High Street, Ashcott, Bridgwater, Somerset, TA7 9PL	
	www.kobakoba.co.uk	
Greenii	Plant Group Co Ltd, 30/3 Wichitsongkram Road, Ampoe Kathu, Puket	
	83120, Thailand <u>www.plant-group.com</u>	
Greenii Himalyan	Himalayan Orchid Exports, Chilauney Botey, Relli Valley, Pundung	
	Khasmahal, Kalimpong 734301, Dist Darjeeling, W. Bengal, India	
	www.himalayanplants.org	
	via Shopwhyke Nursery, Oving, Chichester, West Sussex PO20 2BL	
Greenii 'Thai Red'	Plant Group Co Ltd, 30/3 Wichitsongkram Road, Ampoe Kathu, Puket	
	83120, Thailand <u>www.plant-group.com</u>	
Griffithianum	Winchester Growers, Winnall Down Farm, Fair Lane, Winchester, SO21 1H	
Hardy Exotics 1	Hardy Exotics Nursery, Gilly Lane, Whitecross, Penzance, Cornwall. TR20	
	8BZ. <u>contact@hardyexotics.co.uk</u>	
Hasseltii	John Jearrard, Cornwall www.johnjearrard.co.uk	
Horse Feathers	Plant Group Co Ltd, 45 Moo 2, Loyung, Tanguatung, Phangnag, Thailand,	
	82140 <u>www.plant-group.com</u>	
Horsfieldii	KobaKoba, 2 High Street, Ashcott, Bridgwater, Somerset, TA7 9PL	
	www.kobakoba.co.uk	
Jungle Yellow	Louisiana Nursery, 5853 Highway 182, Opelousas, LA 70570 USA	
Kahili Ann	Aloha Tropicals, 1247 Browning, Court, Vista, California 92083 USA	
Kahili White	Aloha Tropicals, 1247 Browning, Court, Vista, California 92083 USA	
Kai Yang	Gingers Of Texas, 355 County Road 2288, Cleveland, Texas 77327	
	www.gingersoftexas.com	
Kanogie	Plant Delights Nursery, 9241 Sauls Road, Raleigh, North Carolina USA	
	www.plantdelights.com	
Kewense	Mulu Nurseries, Burford House, Tenbury Wells, Worcestershire, WR15 8HQ	
	www.mulu.co.uk	
Kinkaku	KobaKoba, 2 High Street, Ashcott, Bridgwater, Somerset, TA7 9PL	
	www.kobakoba.co.uk	
Kong	Gingers Of Texas, 355 County Road 2288, Cleveland, Texas 77327	
	www.gingersoftexas.com	
Kong Maxi	Taro and Ti, Hawaian Foods and Tropical Plants www.taroandti.com	

Lemon Beauty	Gingers Of Texas, 355 County Road 2288, Cleveland, Texas 77327
Lemon Deduty	www.gingersoftexas.com
Lemon Sherbet	Aloha Tropicals, 1247 Browning, Court, Vista, California 92083 USA
Longicornutum	The Living Rainforest / Trust for Sustainable Living, Hampstead Norreys
Longioonnatani	Berkshire RG18 0TN www.livingrainforest.org
Lucky Pink	Louisiana Nursery, 5853 Highway 182, Opelousas, LA 70570 USA
Luna Moth	Mulu Nurseries, Burford House, Tenbury Wells, Worcestershire, WR15 8HQ
	T: 01584 811592 F: 01584 810673 <u>www.mulu.co.uk</u>
Luna Moth Maxi	Taro and Ti, Hawaian Foods and Tropical Plants, 7150 Orange Way,
	Lakeland, Fl 33810 USA T: 8778895088 f:8778895088 www.taroandti.com
Lutea	Burncoose Nurseries, Gwennap, Redruth, Cornwall TR16 6BJ
	www.burncoose.co.uk
Maiko	Aloha Tropicals, 1247 Browning, Court, Vista, California 92083 USA
Maximum	www.kobakoba.co.uk
Maximum BSWJ8261	Peter Menzel, Hauptstrasse 134, 53489 Sinzig-Bad Bodendorf
	T: 02642-45603
Maximum HWJ810	Crug Farm Plants, Griffith's Crossing Caernarfon, Gwynedd LL55 1TU
	www.crug-farm.co.uk
Momo Hikari	Gingers Of Texas, 355 County Road 2288, Cleveland, Texas 77327
	www.gingersoftexas.com
Moy giant	Plant Delights Nursery, USA www.plantdelights.com
Multiflora White	Montoso Gardens, PO Box 692, Maricao, Puerto Rico, 00606 USA
	www.montosogardens.com
Mutant	The Europa Nursery, PO Box 17589, London, E1 4YN
1.1.00000000	www.europa-nursery.co.uk
Mutant Thai	Plant Group Co Ltd, 30/3 Wichitsongkram Road, Ampoe Kathu, Puket
1110000110 111001	83120, Thailand <u>www.plant-group.com</u>
Nagdhara Dainty Pink	Pascal Bartkowski, Tropique Production, Chemin du Tuc, 40990 Herm.
	tropiqueproduction@orange.fr
Nagdhara Yellow	Pascal Bartkowski, Tropique Production, Chemin du Tuc, 40990 Herm.
	tropiqueproduction@orange.fr
Nikasha Cho	Beeches Nursery, Village Centre, Ashdon, Saffon Walden, Essex, CB10 2HB
	www.beechesnursery.co.uk
Orange	Louisiana Nursery, 5853 Highway 182, Opelousas, LA 70570 USA
Orange Brush 4 row	Peter Menzel, Hauptstrasse 134, 53489 Sinzig-Bad Bodendorf
Orange Crush	Peter Menzel, Hauptstrasse 134, 53489 Sinzig-Bad Bodendorf
Oto Himi	Aloha Tropicals, 1247 Browning, Court, Vista, California 92083 USA
Palani Hybrid	Aloha Tropicals, 1247 Browning, Court, Vista, California 92083 USA
Palani Thai	Plant Group Co Ltd, 30/3 Wichitsongkram Road, Ampoe Kathu, Puket
	83120, Thailand <u>www.plant-group.com</u>
Pale Yellow	Montoso Gardens, PO Box 692, Maricao, Puerto Rico, 00606 USA
	www.montosogardens.com
Peach	Plant Group Co Ltd, 30/3 Wichitsongkram Road, Ampoe Kathu, Puket
	83120, Thailand <u>www.plant-group.com</u>
Peach Delight	Plant Delights Nursery, USA
	www.plantdelights.com
Pink	Plant Group Co Ltd, 30/3 Wichitsongkram Road, Ampoe Kathu, Puket
1 111K	83120, Thailand <u>www.plant-group.com</u>
Pink Delight	James Scoggins, 4081 Kingsley Street, Clermont, Florida 34711
	James Beoggins, 4001 Kingsley Bucet, Clefinont, Florida 54/11

Pink Flame	www.kobakoba.co.uk
Pink Hawaii	Gingers Of Texas, 355 County Road 2288, Cleveland, Texas 77327
	T: 281-592-5067 www.gingersoftexas.com
Pink Hybrid	www.mulu.co.uk
Pink Sparks	www.kobakoba.co.uk
Pink V	KobaKoba, 2 High Street, Ashcott, Bridgwater, Somerset, TA7 9PL
	T: 01458 210607 F: 01458 210650 <u>www.kobakoba.co.uk</u>
PJ218	Fir Tree Farm Nursery, Tresahor, Constantine, Falmouth, Cornwall TR11
1 3210	5PL www.cornwallgardens.com
Raffilli	Cotswold Garden Flowers, 1 Waterside, Evesham, Worcestershire, WR11
Karrini	6BS (Nursery at Sands Lane Badsey)
Roxburghii	Peter Menzel, Hauptstrasse 134, 53489 Sinzig-Bad Bodendorf
Koxburgiili	reter Menzer, Hauptstrasse 154, 55489 Sinzig-Bad Bodendon
Palydosum	Peter Cooke, Derby, Derbyshire <u>peterfcooke@ntlworld.com</u>
Pradhan	Fir Tree Farm Nursery, Tresahor, Constantine, Falmouth, Cornwall TR11
1 Tuuriun	5PL www.cornwallgardens.com
Pradhanii	Mulu Nurseries, Burford House, Tenbury Wells, Worcestershire, WR15 8HQ
Tadmann	www.mulu.co.uk
Rubrum	Pascal Bartkowski, Tropique Production, Chemin du Tuc, 40990 Herm.
Kuuluiii	tropiqueproduction@orange.fr
Salmon	Gingers Of Texas, 355 County Road 2288, Cleveland, Texas 77327
Samon	
Shamsheri	www.gingersoftexas.com KabaKaba 2 Uich Street Acheett Dridgwater Semerset TA7 0DL
Snamsneri	KobaKoba, 2 High Street, Ashcott, Bridgwater, Somerset, TA7 9PL
C1 D 1	www.kobakoba.co.uk
Sherry Baby	Montoso Gardens, PO Box 692, Maricao, Puerto Rico, 00606 USA
C1 D 1	www.montosogardens.com
Sherry Baby	www.rareexpectations.com USA
Shurei	Montoso Gardens, PO Box 692, Maricao, Puerto Rico, 00606 USA
	www.montosogardens.com
Sikkim Yellow	Pascal Bartkowski, Tropique Production, Chemin du Tuc, 40990 Herm.
	tropiqueproduction@orange.fr
Species aff.	Peter Menzel, Hauptstrasse 134, 53489 Sinzig-Bad Bodendorf
gardenerianum	
Species Menzel	Peter Menzel, Hauptstrasse 134, 53489 Sinzig-Bad Bodendorf
Spicatum	Mulu Nurseries, Burford House, Tenbury Wells, Worcestershire, WR15 8HQ
	T: 01584 811592 F: 01584 810673 <u>www.mulu.co.uk</u>
Spicatum 'Angel	Aloha Tropicals, 1247 Browning, Court, Vista, California 92083 USA
Wings'	
Spicatum 'Liberty'	Crug Farm Plants, Griffith's Crossing Caernarfon, Gwynedd LL55 1TU
BWJ8116	www.crug-farm.co.uk
Spicatum 'White	Aloha Tropicals, 1247 Browning, Court, Vista, California 92083 USA
Wings'	
Spicatum 'White	Plant Group Co Ltd, 30/3 Wichitsongkram Road, Ampoe Kathu, Puket
Wings' sub 'White	83120, Thailand www.plant-group.com
Gold'	
Spicatum acuminatum	Louisiana Nursery, 5853 Highway 182, Opelousas, LA 70570 USA
Spicatum BSWJ 8115	John Jearrard, Cornwall www.johnjearrard.co.uk
Spreatann 20 110 0110	rom roman, commun <u>manajonnjournata.ov.uk</u>

Spicatum CC1705	KobaKoba, 2 High Street, Ashcott, Bridgwater, Somerset, TA7 9PL www.kobakoba.co.uk
Spicatum Dudh Kosi Valley	www.johnjearrard.co.uk
Spicatum Himalayan Lipstick	www.johnjearrard.co.uk
Spicatum PJ218	www.johnjearrard.co.uk
Spicatum Red Back	www.johnjearrard.co.uk
Spicatum Salween Valley	www.johnjearrard.co.uk
Spicatum Sichuan BWJ8116	www.crug-farm.co.uk
Spicatum Singalila BSWJ 2303	www.crug-farm.co.uk
Spicatum TH1278	www.johnjearrard.co.uk
Spicatum TH1417	www.johnjearrard.co.uk
Stenopetalum BSWJ7155	www.crug-farm.co.uk
Syu-Rei	The Yokohama Nursery Co. Ltd, 15 Karasawa Minami-Ku Kanagawa, 232- 8587, Japan.
Tac Moto Hybrid	Aloha Tropicals, 1247 Browning, Court, Vista, California 92083 USA
Tahitian Flame	Tom Wood, Nurseryman, PO Box 100, Archer, Florida 32618, USA www.oldcity.com order site: www.gingersgalore.com
Tai Alpha	Plant Delights Nursery,9241 Sauls Road, Raleigh, North Carolina, 27603, USA www.plantdelights.com
Tai Conch Pink	James Scoggins, 4081 Kingsley Street, Clermont, Florida 34711
Tai Emperor	James Scoggins, 4081 Kingsley Street, Clermont, Florida 34711
Tai Empress	James Scoggins, 4081 Kingsley Street, Clermont, Florida 34711
Tai Gold Crown	Peter Menzel, Hauptstrasse 134, 53489 Sinzig-Bad Bodendorf
Tai Golden Goddess	James Scoggins, 4081 Kingsley Street, Clermont, Florida 34711
Tai Mammoth	Plant Delights Nursery,9241 Sauls Road, Raleigh, North Carolina, 27603, USA www.plantdelights.com
Tai Monarch	Plant Delights Nursery,9241 Sauls Road, Raleigh, North Carolina, 27603, USA www.plantdelights.com
Tai Pink Princess	Plant Delights Nursery,9241 Sauls Road, Raleigh, North Carolina, 27603, USA www.plantdelights.com
Tai Pink Profusion	James Scoggins, 4081 Kingsley Street, Clermont, Florida 34711
Tai Queen	Aloha Tropicals, 1247 Browning, Court, Vista, California 92083 USA
Tai Savannah	Plant Delights Nursery,9241 Sauls Road, Raleigh, North Carolina, 27603, USA www.plantdelights.com
Tai Spirit	Aloha Tropicals, 1247 Browning, Court, Vista, California 92083 USA
Tai Sunlight	Plant Delights Nursery,9241 Sauls Road, Raleigh, North Carolina, 27603, USA www.plantdelights.com
Tangarine	Aloha Tropicals, 1247 Browning, Court, Vista, California 92083 USA
Telstar 4	Hardy Exotics Nursery, Gilly Lane, Whitecross, Penzance, Cornwall.
Thrysiforme	www.mulu.co.uk
Thrysiforme Thai	Plant Group Co Ltd www.plant-group.com
pincushion'	

Tresco	KobaKoba, 2 High Street, Ashcott, Bridgwater, Somerset, TA7 9PL www.kobakoba.co.uk
Tropic Bird	JungleSeeds, PO Box 45, Watlington SPDO, Oxfordshire OX49 5YR www.jungleseeds.co.uk
Verity	Jungle Seeds, PO Box 45, Watlington SPDO, Oxfordshire OX49 5YR www.jungleseeds.co.uk
Villosum	Mulu Nurseries, Burford House, Tenbury Wells, Worcestershire, WR15 8HQ www.mulu.co.uk
Wardii	KobaKoba, 2 High Street, Ashcott, Bridgwater, Somerset, TA7 9PL www.kobakoba.co.uk
White Butterfly	John Jearrard, Cornwall www.johnjearrard.co.uk
White Clover	Plant Group Co Ltd, 45 Moo 2, Loyung, Tanguatung, Phangnag, Thailand, 82140 www.plant-group.com
White Starburst	Aloha Tropicals, 1247 Browning, Court, Vista, California 92083 USA
Yellow Fever	Louisiana Nursery, 5853 Highway 182, Opelousas, LA 70570 USA
Yu-Bae	The Yokohama Nursery Co. Ltd, 15 Karasawa Minami-Ku Kanagawa, 232- 8587, Japan.
Yunnan TH1418	Beeches Nursery, Village Centre, Ashdon, Saffron Waldon, Essex CB10 2HB www.beechesnursery.co.uk
Yunnanense	Mulu Nurseries, Burford House, Tenbury Wells, Worcestershire, WR15 8HQ www.mulu.co.uk
Yunnanense L633	KobaKoba, 2 High Street, Ashcott, Bridgwater, Somerset, TA7 9PL www.kobakoba.co.uk
Yunnanense TH1278	John Jearrard, Cornwall www.johnjearrard.co.uk
Yunnanense TH1417	John Jearrard, Cornwall www.johnjearrard.co.uk

contact CABI

europe **CABI** Head Office Nosworthy Way, Wallingford, Oxfordshire, OX10 8DE, UK **T:** +44 (0) 1491 832111, **E:** corporate@cabi.org

CABI Europe - UK Bakeham Lane, Egham, Surrey, TW20 9TY, UK **T:** +44 (0) 1491 829080

CABI Europe - Switzerland Rue des Grillons 1, CH-2800 Delémont, Switzerland **T:** +41 (0) 32 4214870

asia

CABI South Asia Opposite 1-A, Data Gunj Baksh Road, Satellite Town, PO Box 8, Rawalpindi-Pakistan **T:** +92 (0) 51 9290132

CABI Southeast and East Asia PO Box 210, 43400 UPM Serdang, Selangor, Malaysia **T:** +60 (0) 3 89432921

CABI South Asia - India
2nd Floor, CG Block, NASC Complex, DP Shastri Marg, Opp. Todapur Village, PUSA,
New Delhi - 110012, India
T: +91 (0) 11 25841906

CABI Southeast and East Asia - China
C/o CAAS-CABI Project Office
C/o Internal Post Box 56, Chinese Academy of Agricultural Sciences,
12 Zhongguancun Nandajie, Beijing 100081, China
T: +86 (0) 10 62112118

africa CABI Africa ICRAF Complex, United Nations Avenue, Gigiri, PO Box 633-00621, Nairobi, Kenya T: +254 (0) 20 7224450/62

americas **CABI** Caribbean & Latin America Gordon Street, Curepe, Trinidad and Tobago **T:** +1 868 6457628

CABI North America 875 Massachusetts Avenue, 7th Floor, Cambridge, MA 02139, USA **T:** +1 617 3954051